



Micro Commercial Components

Micro Commercial Components 20736 Marilla Street Chatsworth

CA 91311

Phone: (818) 701-4933 Fax: (818) 701-4939

ESD12VLB

Features

- Protects one data or power line
- Low clamping voltage
- Ultra low leakage: nA level
- IEC61000-4-4 (EFT) 40A (5/50ns)
- IEC61000-4-5(Lightning) 14A (8/20us)
- Epoxy meets UL 94 V-0 flammability rating
- Moisture Sensitivity Level 1
- Halogen free available upon request by adding suffix "-HF"

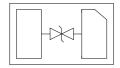
Maximum Ratings

• Junction Temperature: -55°C to +125°C

• StorageTemperature: -55°C to +150°C

Parameter		Symbol	Limits	unit	
IEC61000-4-2(ESD)	Contact	\/	± 30	1/1/	
	Air	V _{ESD}	± 30	KV	
Peak Pulse Power (8/20us)		P_{pk}	350	W	
Peak Pulse Current (8/20us)		I _{pp}	14	Α	

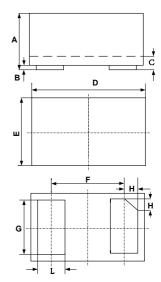
Circuit and Pin Schematic



Marking Code: T2

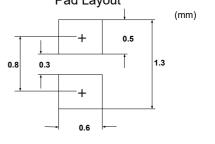
ESD Protection Device

DFN1006-2



DIMENSIONS					
DIM	INCHES		MN	MOTE	
DIM	MIN	MAX	MIN	MAX	NOTE
A	0.018	0.022	0.45	0.55	
В	0.000	0.002	0.00	0.05	
С	0.005	0.007	0.12	0.18	
D	0.037	0.041	0.95	1.05	
E	0.022	0.026	0.55	0.65	
F	0.026	REF.	0.650 1	REF.	
G	0.018	0.022	0.45	0.55	
Н	0.003	0.007	0.07	0.17	
L	0.008	0.012	0.20	0.30	

Suggested Solder Pad Layout



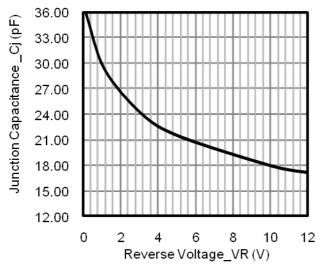


Electrical Characteristics (T_A=25°C unless otherwise specified)

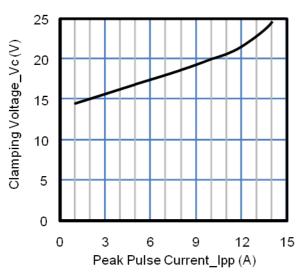
Parameter	Symbol	Min	Тур	Max	Unit	Test Condition
Reverse Working Voltage	VRWM			12	V	
Breakdown Voltage	VBR	13.3			٧	IT = 1mA
Reverse Leakage Current	I _R			100	nA	VRWM = 12V
Clamping Voltage	Vc			15	V	IPP = 1A (8 x 20μs pulse)
Clamping Voltage	Vc			25	V	IPP = 14A (8 x 20µs pulse)
Junction Capacitance	CJ		36	50	pF	VR = 0V, f = 1MHz



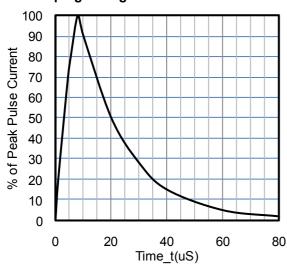
Typical Performance Characteristics (T_A=25°C unless otherwise Specified)



Junction Capacitance vs. Reverse Voltage



Clamping Voltage vs. Peak Pulse Current



8 X 20uS Pulse Waveform

100 100 80 80 60 40 %

20

0

0

25

50

Power Derating Curve

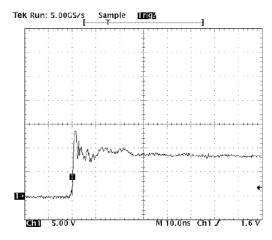
75

Ambient Temperature_Ta(°C)

100

125

150



ESD Clamping Voltage 8 kV Contact per IEC61000-4-2



Ordering Information:

Device	Packing	
Part Number-TP	Tape&Reel: 10Kpcs/Reel	

Note: Adding "-HF" suffix for halogen free, eg. Part Number-TP-HF

IMPORTANT NOTICE

Micro Commercial Components Corp. reserves the right to make changes without further notice to any product herein to make corrections, modifications, enhancements, improvements, or other changes. **Micro Commercial Components Corp.** does not assume any liability arising out of the application or use of any product described herein; neither does it convey any license under its patent rights, nor the rights of others. The user of products in such applications shall assume all risks of such use and will agree to hold **Micro Commercial Components Corp.** and all the companies whose products are represented on our website, harmless against all damages.

LIFE SUPPORT

MCC's products are not authorized for use as critical components in life support devices or systems without the express written approval of Micro Commercial Components Corporation.

CUSTOMER AWARENESS

Counterfeiting of semiconductor parts is a growing problem in the industry. Micro Commercial Components (MCC) is taking strong measures to protect ourselves and our customers from the proliferation of counterfeit parts. MCC strongly encourages customers to purchase MCC parts either directly from MCC or from Authorized MCC Distributors who are listed by country on our web page cited below. Products customers buy either from MCC directly or from Authorized MCC Distributors are genuine parts, have full traceability, meet MCC's quality standards for handling and storage. MCC will not provide any warranty coverage or other assistance for parts bought from Unauthorized Sources. MCC is committed to combat this global problem and encourage our customers to do their part in stopping this practice by buying direct or from authorized distributors.